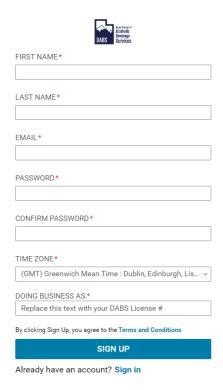
## Please read before you register for Manager Training

In order to take the online course you will need to register for a free DABS Learning Portal account by following this link, https://utah-dabcpublic.sabacloud.com/.



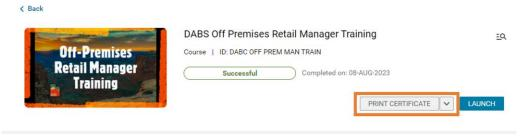
You will be asked for your First Name, Last Name, valid email, password, timezone, and DABS License #. Ensure that you erase the text that says, "Replace this text with your DABS License #" and replace it with your DABS License #.



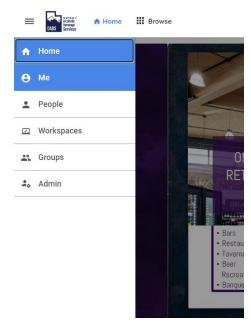


Once on the home page select Off-Premises Retail Manager Training.

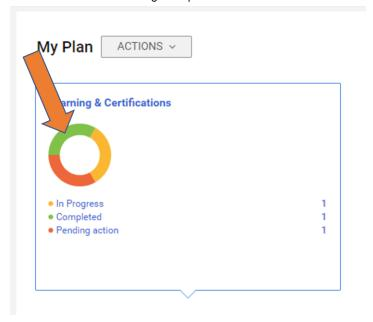
After course completion, you can print your certificate by clicking on the PRINT CERTIFICATE button



To print additional and/or replacement certificates, log back into the DABS Learning Portal page provided above (username is the email used when registering) and click on the three black lines in the upper left-hand corner. From here click the "Me" menu.



## Select the green part of the circle.



## Click the PRINT CERTIFICATE button and you're done!

